

BUSINESS PARTNER PRESENTATION

Partners in empowering struggling high school students







VISION Transforming lives through education by focusing on the heart and mind.

MISSION

Empowering struggling students to become contributing members of their communities through academics, job training, and faith-based character education.



Our Mission

Empowering struggling students to become contributing members of their communities through Academics, Job Training, and Faith-Based Character Education.



THE /

CROSSING

87% of graduates from the past 3 years are contributing to the community - Currently enrolled in higher ed/military and/or working



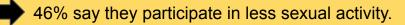
50% of satellite graduates were hired by the satellite partner in full time positions.



Our Vision

Transforming lives through education by focusing on the heart and mind

68% of Crossing students say they are involved in less criminal activity.



58% use drugs/alcohol less since attending the Crossing.

58% say they act on feelings of anger or sadness less since attending the Crossing.





Ryan Hill CEO/Superintendent <u>rhill@crossingcec.com</u> (574) 286-8191 Cell

www.crossingeducation.com/partners





Cole Warford Director of Regions 1 & 4 <u>cwarford@crossingcec.com</u> (765) 426-0902 Cell

> Hammond Frankfort - Lafayette



Don Crouch Development Director <u>dcrouch@crossingcec.com</u> (765) 480-9374 Cell

Brock Maust Region 2 Director <u>bmaust@crossingcec.com</u> (574) 238-7036 Cell Elkhart ETC



Matthew Pocratsky Region 3 Director <u>mpocratsky@crossingcec.com</u> (419) 786-9642 Cell Fort Wayne



Zack Durnell Region 5 & 12 Director zdurnell@crossingcec.com (765 606-1588 Cell

Indianapolis Anderson - Gaylor - Muncie

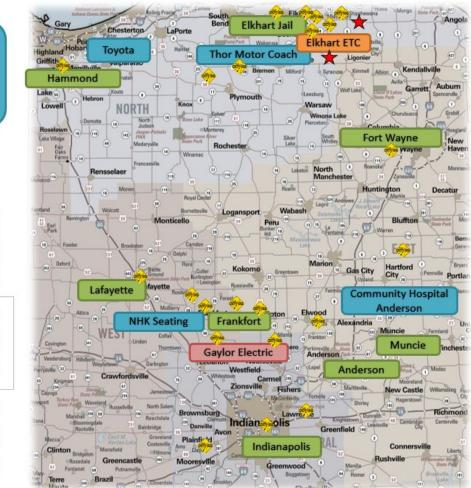


State-Wide Map

Elkhart County Partners Thor Motor Coach Forest River Kem Krest RVTIA

Entrepreneurial Training Center Satellite Location Work Team Mork Team Apprenticeship Partner School Partner

Traditional Campus



What we offer:

State-accredited not-for-profit private school established to support public schools.







HIGH SCHOOL DIPLOMA

Core 40 Credit Recovery

CTE ELIGIBLE PROVIDER

Career Pathways & Job Placement

FAITH-BASED CHARACTER EDUCATION

Core Values Family Environment

Crossing Contributors Plan

We are committed to:



Well Funded and Sustainable; Invest in transformational learning and increased impact



Increase revenue annually



Annual balanced budget with 3 months reserve funding



Student Achievement

Innovative competency based educational systems

Graduates will contribute through:

- Non-Poverty Employment
- Continuing Education, Skill Development and Lifelong learning
- Integrate with local Faith Community



Operational Excellence



Strategic Plan Driven





Effective resource management and Alignment



Thriving People

Staff aligned and contributing to our vision, mission and values

Grow our team via engagement, ownership and professional development

Increase impact and engagement of community partners



THE

ROSSING

Employment EXECUTE AND MASTER

ongoing training and learning Career Plan/Post Secondary Education/Technical Training



Field Deployment APPLY AND EXECUTE

increasingly independent use of workforce aligned skills within a company

Field Training



learned skills in an authentic work environment

Pre-Training IDENTIFY AND PRACTICE

basic business concepts, tool usage, introductory soft skills & industry practices

COMPETENCY BASED LEVELS

BUSINESS Partners

L3

19

Work-Based Learning Partnerships



Support the Crossing:

- Guest Speakers
- Career Fairs
- Job Shadowing
- School-Based Enterprise Support

- Host students
- Provide authentic work
 experiences

Satellite

Become part of the Crossing:

• On-site or Rotating (Crossing student supervision) Meaningful paid or unpaid student experiences

CROSSIN

• Develop level system


Work–Based Learning Partnerships

Resource Partnerships

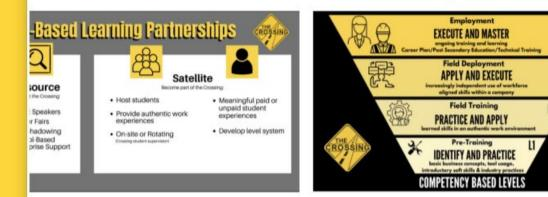
Guest Speakers Career Fairs/Facility Tours Job Shadowing School-Based Enterprise Support

Satellite Partnerships

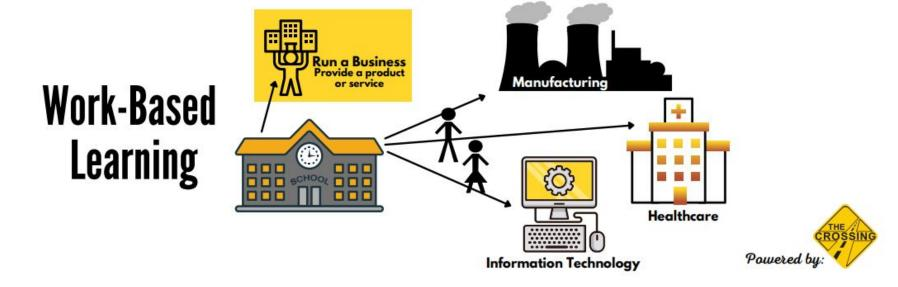
Satellite Training Programs involve opportunities to deploy, train, and upskill high school students in your company. Our unique work-based learning program allows students to become part of your company prior to graduating from high school.



Work Based Learning



LEARN MORE



School Language	Business Language
Career Pathways = Career Areas of Study	Industry area of study + exposure and knowledge + basic skills training
CTE = Career & Technical Education	Industry training in numerous fields + students pick 1 + funding mechanism for schools
Work Based Learning = Real-life experiences where students apply academic and technical knowledge to develop their employability skills	Students typically leave school building and gain practical experience embedded in an industry or running a business = job training

Business Partners



Go to: www.crossingeducation.com/partners for more information

CLA/CLT CERTIFICATION PROGRAMS

CERTIFIED LOGISTICS ASSOCIATE CERTIFIED LOGISTICS TECHNICIAN

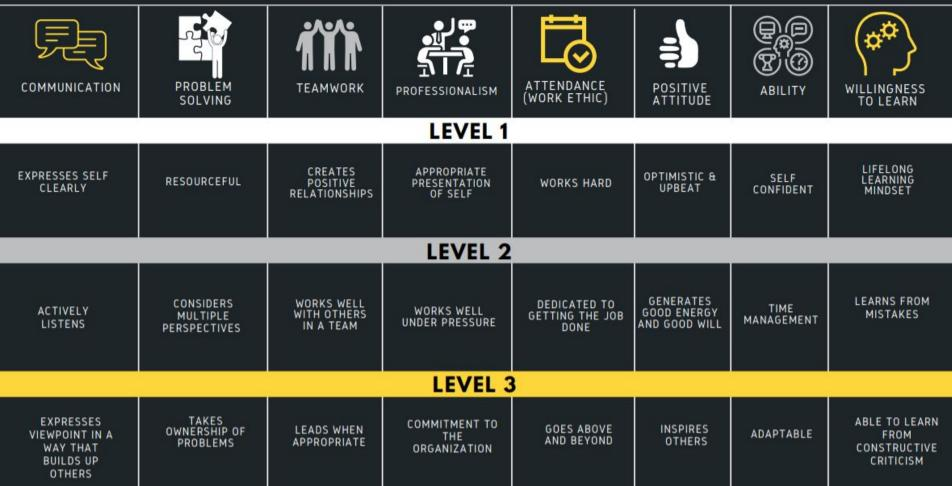
Students at all compuses have the opportunity to earn CLA and/or CLT certifications resulting in graduates who are more qualified for today's workforce.

At the Crossing, we believe in: EQUIPPING STUDENTS WITH THE SKILLS THEY NEED FOR SUCCESS



CLA/CLT PROGRAMS PROVIDED THROUGH MANUFACTURING SKILLS STANDARDS COUNCIL

EMPLOYABILITY SKILLS

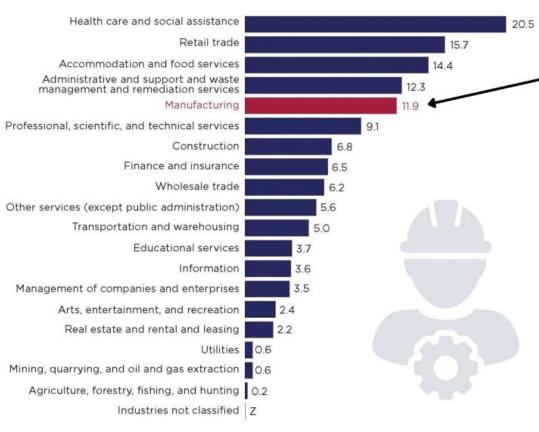


BUSINESS COMPETENCIES TEACHING SKILLS FOR SUCCESS

- Strategic I Improvement Planning
- EOS System
- Bookkeeping
- Financials
- Marketing/Brand
- Build/Manage Processes
- Continuous Improvement
- HR Processes
- Leadership



Manufacturing Is the Fifth-Largest Employer (Millions of employees)



Indiana Manufacturing Facts

Manufacturers in Indiana account for 27.84% of the total output in the state, employing 17.07% of the workforce compared to 11.9% of the Total US.

Total output from manufacturing was \$102.09 billion in 2018.

In addition, there were an average of 541,000 manufacturing employees in Indiana in 2019, with an average annual compensation of \$78,702.82 in 2018.

According to a 2021 Purdue Study the average employee turnover for manufacturing is 40%

Average cost of onboarding a new employee = \$4,000



Z Rounds to zero.

Note: Rankings may vary slightly due to nonsampling error and disclosure avoidance methods used to protect the confidentiality of the data. Number of employees is for the pay period including March 12th.

Source: U.S. Census Bureau, 2018 County Business Patterns, <www.census.gov/programs-surveys/cbp.html>.



GENERAL INFORMATION

BUSINESS NAME

CROSSING

BUSINESS NAME	
NAME	
First:	
Last:	
CONTACT INFORMATION	PREFERED
Phone:	
Email:	
PREFERRED CONTACT PERSON	NAME
First:	
Last:	
CONTACT INFORMATION	PREFERED
Phone:	
Email:	

BUSINESS INFORMATION

WHAT INDUSTRY DOES YOUR BUSINESS REPRESENT?	WHAT YEAR WAS YOUR BUSINESS ESTABLISHED?
Manufacturing Logistics Construction	CURRENT NUMBER OF EMPLOYEES
Healthcare Culinary Other:	WHAT CROSSING LOCATION CLOSEST TO YOU?
YOUR MISSION	
What is your organizations mission :	statement?

CORE VALUES What are the core values that define your business?

FACT FINDER





About Programs Enroll Partner Contact Student Login XTreme Tree Service

BUSINESS PARTNERSHIPS ing Business Partnersh ear

BUSINESS PARTNER

FACT FINDER QUESTIONNAIRE